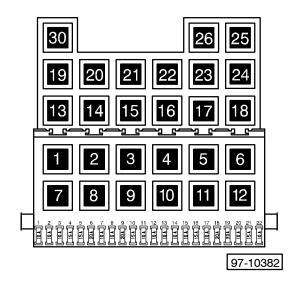
Auxiliary heater B2L*, without programmable timer,

from April 1992

Relay location

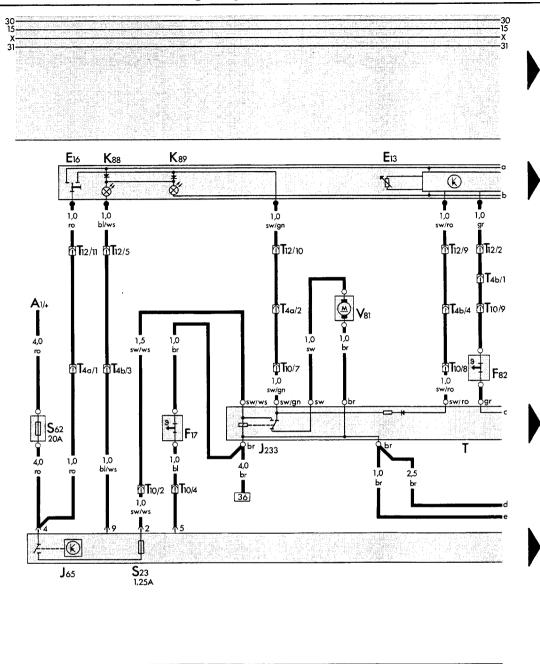
For relay location and multiple connectors location see also section "component locations".



Fuse colors

30A - green 25A - white 20A - yellow 15A - blue 10A - red

* - Type 20168901, see identification plate



white black ro red br brown green gn blue = grey violet yellow

A1 - Auxiliary Battery

E13 - Heater-Time Temperature Control Switch, on left B-pillar,upper part

E16 - Heater Switch

F17 - Heater Overheat Control Switch

F82 - Temperature Limiting Switch, in heater

J65 - Heater Control Module, below driver's seat*

J233 - Auxiliary Heater Blower Relay

K88 - Malfunction Light (red)

K89 - On Light (green)

S23 - Heater Fuse

S62 - Auxiliary Heater Fuse**

- Junction Box (printed circuit board)

T4a - 4-Pin Connector, below driver's seat*

T4b – 4-Pin Connector, below driver's seat*

T10 - 10-Pin Connector, below driver's seat*

10

T12 - 12-Pin Connector, behind left B-pillar trim, upper part

12

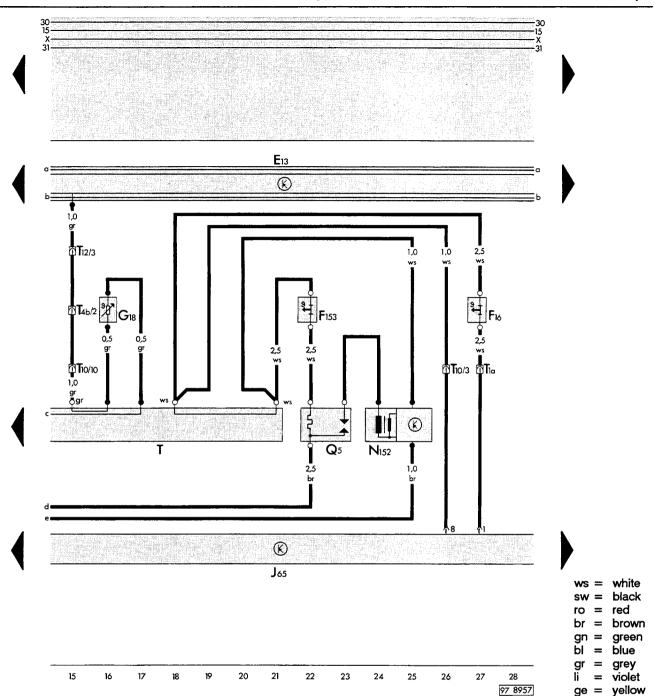
13

14 97-8956

V81 - Fresh Air/Heater Blower

 Located behind lower part of left B-pillar trim on vehicles with swivel seat

Located on lower part of left B-pillar on vehicles with swivel seat



E13 - Heater-Time Temperature Control Switch, on left B-pillar, upper part

F16 - Heater Flame Sensor

F153 - Glow Plug Thermoswitch

G18 - Temperature Sensor II

J65 - Heater Control Module, below driver's seat*

N152 - Ignition Coil

Q5 - Glow/Spark Plug

T — Junction Box (printed circuit board)

T1a - Single Connector, below driver's seat*

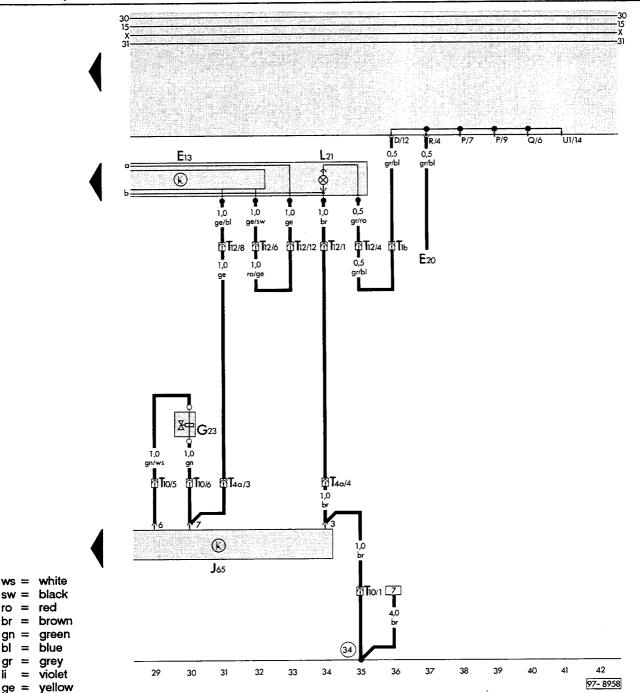
T4b - 4-Pin Connector, below driver's seat*

T10 - 10-Pin Connector, below driver's seat*

T12 - 12-Pin Connector, behind left B-pillar trim,

upper part

 Located behind lower part of left B-pillar trim on vehicles with swivel seat



- E13 Heater-Time Temperature Control Switch, on left B-pillar, upper part
- E20 Instrument Panel Light Dimmer Switch
- G23 Transfer Fuel Pump (FP)

white

blue grey

violet

ws = sw = black red

ro

br gn =

Ы

gr

- J65 Heater Control Module, below driver's seat*
- Heater Control Lever Light
- T1b Single Connector, below driver's seat*
- T4a 4-Pin Connector, below driver's seat*
- T10 10-Pin Connector, below driver's seat*
- T12 12-Pin Connector, behind left B-pillar trim, upper part
- Ground connection, below driver's seat*
- Located behind lower part of B-pillar trim on vehicles with swivel seat